







	Declaration								
Sr. No.	Particular	Yes/No	Promoter and Promoter Group	Public shareholder	Non Promoter- Non Public				
1	Whether the Listed Entity has issued any partly paid up shares?	No	No	No	No				
2	Whether the Listed Entity has issued any Convertible Securities?	No	No	No	No				
3	Whether the Listed Entity has issued any Warrants?	No	No	No	No				
4	Whether the Listed Entity has any shares against which depository receipts are issued?	No	No	No	No				
5	Whether the Listed Entity has any shares in locked-in?	No	No	No	No				
6 Whether any shares held by promoters are pledge or otherwise encumbered?		No	No						
7	Whether company has equity shares with differential voting rights?	No	No	No	No				
8	Whether the listed entity has any significant beneficial owner?	Yes							





Table VI - Statement showing foreign ownership limits								
Particular	Approved limits (%)	Limits utilized (%)						
As on shareholding date	100	73.17						
As on the end of previous 1st quarter	100	77.24						
As on the end of previous 2nd quarter	100	77.24						
As on the end of previous 3rd quarter	100	77						
As on the end of previous 4th quarter	100	75.91						





	Table I - Summary Statement holding of specified securities										
	Category of	Nos. Of	No. of fully	No. Of Partly	No. Of shares	shares held (VII) = (IV)+	Shareholding as a % of total no. of shares	Number of V of securities	each class		
Category (I)	shareholder	shareholders	paid up equity shares held	paid-up equity	underlying Depository		(calculated as per SCRR, 1957) (VIII)	No of Voting	g (XIV)	Rights	Total as a % of (A+B+C)
	(II)	(III)	(IV)	shares held (V)			As a % of (A+B+C2)	Class eg: X	Class eg:y	Total	
(A)	Promoter & Promoter Group										
(B)	Public	1200100	649334387			649334387	100	649334387		649334387	100
(C)	Non Promoter- Non Public										
(C1)	Shares underlying DRs										
(C2)	Shares held by Employee Trusts										
	Total	1200100	649334387			649334387	100	649334387		649334387	100





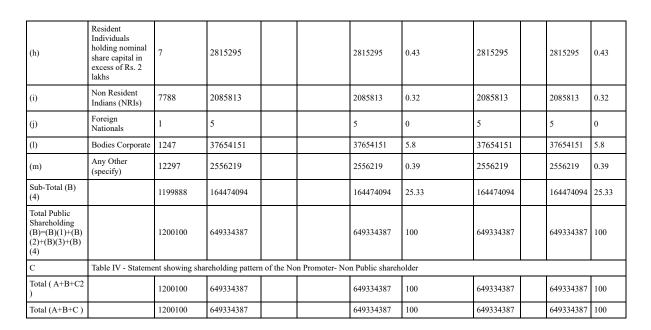
			Table	I - Summar	y Statement h	oldin	g of spe	cifie	d securi	ties			
Category (I)	Category of			Shares Outstanding	Shareholding, as a % assuming full conversion of convertible securities ( as	Number of Locked in shares (XII)		Number of Shares pledged or otherwise encumbered (XIII)		Number of equity shares	Sub-categorization of shares		
	(II)	Outstanding	Outstanding Warrants (Xi)		a percentage of diluted share capital)	No. (a)	As a % of total Shares held (b)	No. (a)	As a % of total Shares held (b)	dematerialized form (XIV)	Sub- category (i)	Sub- category (ii)	Sub- category (iii)
(A)	Promoter & Promoter Group												
(B)	Public				100					648767225	401093391	0	0
(C)	Non Promoter- Non Public												
(C1)	Shares underlying DRs												
(C2)	Shares held by Employee Trusts												
	Total				100					648767225	401093391	0	0





	Tabl	e II - Statem	nent showing	shareho	Iding patter	n of the Proi	moter and Prom			ights held in	anah
	Category &	Nos. Of	No. of fully	No. Of Partly	No. Of shares	Total nos.	Shareholding as a % of total no. of	class of secu	rities (E	X)	Total as
Sr.	Name of the Shareholders (I)	shareholders	paid up equity shares	paid-up equity	underlying Depository	shares held (VII) = (IV)+	shares (calculated as per SCRR, 1957) (VIII) As a % of (A+B+C2)	No of Voting (XIV) Rights			a % of
		(III)	held (IV)	shares held (V)	Receipts (VI)	(V)+ (VÌ)		Class eg: X	Class eg:y	Total	Total Voting rights
A	Table II - Statemen	nt showing shar	eholding pattern	of the Pro	moter and Prom	oter Group		•			
(1)	Indian										
(2)	Foreign										
В	Table III - Stateme	ent showing sha	reholding patter	n of the Pu	blic shareholder						
(1)	Institutions (Dome	estic)									
(a)	Mutual Funds	21	11201055			11201055	1.73	11201055		11201055	1.73
(c)	Alternate Investment Funds	8	539290			539290	0.08	539290		539290	0.08
(e)	Insurance Companies	3	403482			403482	0.06	403482		403482	0.06
(i)	NBFCs registered with RBI	5	13928			13928	0	13928		13928	0
Sub-Total (B) (1)		37	12157755			12157755	1.87	12157755		12157755	1.87
(2)	Institutions (Foreig	gn)									
(a)	Foreign Direct Investment	46	429347666			429347666	66.12	429347666		429347666	66.12
(d)	Foreign Portfolio Investors Category I	128	43353850			43353850	6.68	43353850		43353850	6.68
Sub-Total (B) (2)		174	472701516			472701516	72.8	472701516		472701516	72.8
(3)	Central Governme	nt / State Gover	rnment(s)								
(a)	Central Government / President of India	1	1022			1022	0	1022		1022	0
Sub-Total (B) (3)		1	1022			1022	0	1022		1022	0
(4)	Non-institutions										
(b)	Directors and their relatives (excluding independent directors and nominee directors)	4	59338447			59338447	9.14	59338447		59338447	9.14
(c)	Key Managerial Personnel	1	1556			1556	0	1556		1556	0
(g)	Resident Individuals holding nominal share capital up to Rs. 2 lakhs	1178543	60022608			60022608	9.24	60022608		60022608	9.24





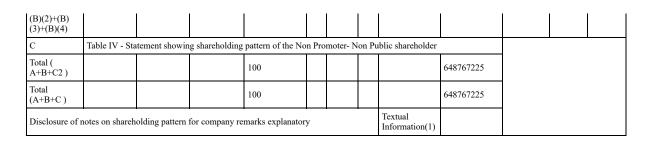






	,	Гable II - Sta	atement show	ving sharehold	ing p	oattern (	of the	e Promoter and	d Promoter Gr	oup		
	No. Of Shares	No. of Shares	No. Of Shares Underlying	Shareholding, as a % assuming full conversion of convertible	Loc	mber of ked in res (XII)	pled othe	nber of Shares lged or erwise umbered (XIII)	Number of	Sub-categor	ization of	shares
Sr.	Underlying Underlying	Underlying Outstanding Warrants	Outstanding convertible securities and No. Of Warrants (Xi) (a)	securities ( as a percentage of diluted share capital) (XI)= (VII)+(X) As a % of (A+B+C2)	No. (a)	As a % of total Shares held (b)	No. (a)	As a % of total Shares held (b)	equity shares held in dematerialized form (XIV)	Sub- category (i)	Sub- category (ii)	Sub- category (iii)
A	Table II - Stat	ement showing	g shareholding	pattern of the Pro	mote	r and Pro	noter	Group				
(1)	Indian											
(2)	Foreign											
В	Table III - Sta	tement showin	ng shareholding	pattern of the Pu	blic s	hareholde	er					
(1)	Institutions (I	Domestic)										
(a)				1.73					11201055	0	0	0
(c)				0.08					539290	0	0	0
(e)				0.06					403482	0	0	0
(i)				0					13928	0	0	0
Sub-Total (B) (1)				1.87					12157755	0	0	0
(2)	Institutions (F	Foreign)										
(a)				66.12					429201346	343248338	0	0
(d)				6.68					43353850	0	0	0
Sub-Total (B) (2)				72.8					472555196	343248338	0	0
(3)	Central Gove	rnment / State	Government(s)									
(a)				0					1022	0	0	0
Sub-Total (B) (3)				0					1022	0	0	0
(4)	Non-institutio	ons										
(b)				9.14					59338447	57845053	0	0
(c)				0					1556	0	0	0
(g)				9.24					60021116	0	0	0
(h)				0.43					2815295	0	0	0
(i)				0.32					1864813	0	0	0
(j)				0					5	0	0	0
(1)				5.8					37654151	0	0	0
(m)				0.39					2357869	0	0	0
Sub-Total (B) (4)				25.33					164053252	57845053	0	0
Total Public Shareholding (B)=(B)(1)+				100					648767225	401093391	0	0











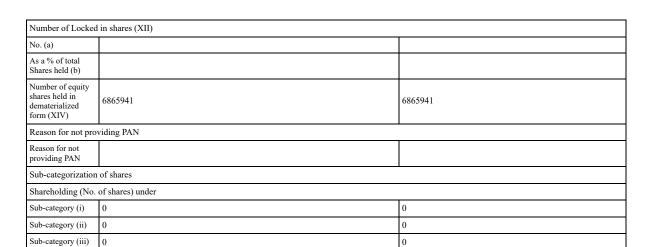
Text Block						
Textual Information()	1) The categorisation of shareholders in the Shareholding Pattern is being disclosed basis the categorisation received vide BENPOS from the Registrar and Transfer Agent of the Company viz. Link Intime India Private Limited. 2) In accordance with Regulation 24(iv) and other applicable provisions of the Securities and Exchange Board of India (Buyback of Securities) Regulations, 2018, the Company has extinguished 1,490,000 Equity Shares, which were bought back during the period starting from December 21, 2022 to December 31, 2022, and which were extinguished on January 12, 2023. Accordingly the Paid-up Equity Share Capital of the Company stand reduced from 649,334,38 to 647,844,387 Equity shares of Re. 1 each.					





	Mutual Funds	
Searial No.	1	
Name of the Shareholders (I)	Mirae Asset Large Cap Fund	Click here to go back
PAN (II)		Total
No. of fully paid up equity shares held (IV)	6865941	6865941
No. Of Partly paid- up equity shares held (V)		
No. Of shares underlying Depository Receipts (VI)		
Total nos. shares held (VII) = (IV)+ (V)+ (VI)	6865941	6865941
Shareholding as a % of total no. of shares (calculated as per SCRR, 1957) (VIII) As a % of (A+B+C2)	1.06	1.06
Number of Voting	Rights held in each class of securities (IX)	
Class eg: X	6865941	6865941
Class eg:y		
Total	6865941	6865941
Total as a % of Total Voting rights	1.06	1.06
No. Of Shares Underlying Outstanding convertible securities (X)		
No. of Shares Underlying Outstanding Warrants (Xi)		
No. Of Shares Underlying Outstanding convertible securities and No. Of Warrants (Xi)		
Shareholding, as a % assuming full conversion of convertible securities (as a percentage of diluted share capital) (XI)= (VII)+(X) As a % of (A+B+C2)	1.06	1.06












	Foreign Portfolio Investors Category I	
Searial No.	1	
Name of the Shareholders (I)	Canada Pension Plan Investment Board	Click here to go back
PAN (II)		Total
No. of fully paid up equity shares held (IV)	11085832	11085832
No. Of Partly paid- up equity shares held (V)		
No. Of shares underlying Depository Receipts (VI)		
Total nos. shares held (VII) = (IV)+ (V)+ (VI)	11085832	11085832
Shareholding as a % of total no. of shares (calculated as per SCRR, 1957) (VIII) As a % of (A+B+C2)	1.71	1.71
Number of Voting	Rights held in each class of securities (IX)	
Class eg: X	11085832	11085832
Class eg:y		
Total	11085832	11085832
Total as a % of Total Voting rights	1.71	1.71
No. Of Shares Underlying Outstanding convertible securities (X)		
No. of Shares Underlying Outstanding Warrants (Xi)		
No. Of Shares Underlying Outstanding convertible securities and No. Of Warrants (Xi) (a)		
Shareholding, as a % assuming full conversion of convertible securities (as a percentage of diluted share capital) (XI)= (VII)+(X) As a % of (A+B+C2)	1.71	1.71
convertible securities (as a percentage of diluted share capital) (XI)= (VII)+(X) As a %		1.71



Sub-category (ii)

Sub-category (iii)



0








	Bodies Corporate								
Searial No.	1								
Name of the Shareholders (I)	Axis Trustee Services Limited	Click here to go back							
PAN (II)		Total							
No. of fully paid up equity shares held (IV)	30970406	30970406							
No. Of Partly paid- up equity shares held (V)									
No. Of shares underlying Depository Receipts (VI)									
Total nos. shares held (VII) = (IV)+ (V)+ (VI)	30970406	30970406							
Shareholding as a % of total no. of shares (calculated as per SCRR, 1957) (VIII) As a % of (A+B+C2)	4.77	4.77							
Number of Voting	Rights held in each class of securities (IX)								
Class eg: X	30970406	30970406							
Class eg:y									
Total	30970406	30970406							
Total as a % of Total Voting rights	4.77	4.77							
No. Of Shares Underlying Outstanding convertible securities (X)									
No. of Shares Underlying Outstanding Warrants (Xi)									
No. Of Shares Underlying Outstanding convertible securities and No. Of Warrants (Xi) (a)									
Shareholding, as a % assuming full conversion of convertible securities (as a percentage of diluted share capital) (XI)= (VII)+(X) As a % of (A+B+C2)	4.77 in shares (XII)	4.77							





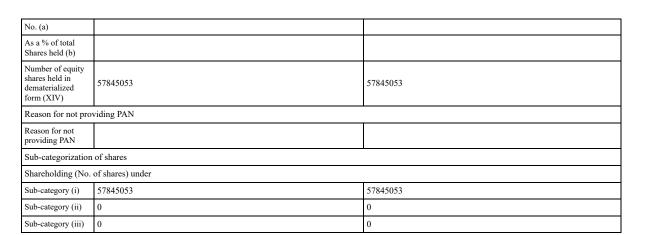






Directors and their relatives (excluding independent directors and nominee directors)							
Searial No.	1						
Name of the Shareholders (I)	Vijay Shekhar Sharma	Click here to go back					
PAN (II)		Total					
No. of fully paid up equity shares held (IV)	57845053	57845053					
No. Of Partly paid- up equity shares held (V)							
No. Of shares underlying Depository Receipts (VI)							
Total nos. shares held (VII) = (IV)+ (V)+ (VI)	57845053	57845053					
Shareholding as a % of total no. of shares (calculated as per SCRR, 1957) (VIII) As a % of (A+B+C2)	8.91	8.91					
Number of Voting	Rights held in each class of securities (IX)						
Class eg: X	57845053	57845053					
Class eg:y							
Total	57845053	57845053					
Total as a % of Total Voting rights	8.91	8.91					
No. Of Shares Underlying Outstanding convertible securities (X)							
No. of Shares Underlying Outstanding Warrants (Xi)							
No. Of Shares Underlying Outstanding convertible securities and No. Of Warrants (Xi) (a)							
Shareholding, as a % assuming full conversion of convertible securities (as a percentage of diluted share capital) (XI)= (VII)+(X) As a % of (A+B+C2)  Number of Locked	8.91 in shares (XII)	8.91					











			Foreign Direct Inves	stment		
Searial No.	1	2	3	4	5	6
Name of the Shareholders (I)	Antfin (Netherlands) Holding B.V.	SVF India Holdings (Cayman) Limited	SAIF III Mauritius Company Limited	Alibaba.Com Singapore E- Commerce Private Limited	SAIF Partners India IV Limited	BH International Holdings
PAN (II)						
No. of fully paid up equity shares held (IV)	161420141	83912230	68735489	40631822	29180478	15623529
No. Of Partly paid- up equity shares held (V)						
No. Of shares underlying Depository Receipts (VI)						
Total nos. shares held (VII) = (IV)+ (V)+ (VI)	161420141	83912230	68735489	40631822	29180478	15623529
Shareholding as a % of total no. of shares (calculated as per SCRR, 1957) (VIII) As a % of (A+B+C2)	24.86	12.92	10.59	6.26	4.49	2.41
Number of Voting	Rights held in each class	s of securities (IX)				
Class eg: X	161420141	83912230	68735489	40631822	29180478	15623529
Class eg:y						
Total	161420141	83912230	68735489	40631822	29180478	15623529
Total as a % of Total Voting rights	24.86	12.92	10.59	6.26	4.49	2.41
No. of Shares Underlying Outstanding Warrants (Xi)						
No. Of Warrants (Xi)						
No. Of Shares Underlying Outstanding convertible securities and No. Of Warrants (Xi) (a)						
Shareholding , as a % assuming full conversion of convertible securities (as a percentage of diluted share capital) (XI)= (VII)+(X) As a % of (A+B+C2)	24.86	12.92	10.59	6.26	4.49	2.41
Number of Locked	l in shares (XII)	II.	1	-1	ı	1
No. (a)						





As a % of total Shares held (b)										
Number of equity shares held in dematerialized form (XIV)	161420141 83912230		68735489	40631822	29180478	15623529				
Reason for not pro-	viding PAN									
Reason for not providing PAN										
Sub-categorization	Sub-categorization of shares									
Sub-category (i)         161420141         83912230         68735489         0         29180478         0										
Sub-category (ii) 0 0		0	0	0	0	0				
Sub-category (iii)	0	0	0	0	0	0				





Foreign Direct Investment								
Searial No.								
Name of the Shareholders (I)	Click here to go back							
PAN (II)	Total							
No. of fully paid up equity shares held (IV)	399503689							
No. Of Partly paid- up equity shares held (V)								
No. Of shares underlying Depository Receipts (VI)								
Total nos. shares held (VII) = (IV)+ (V)+ (VI)	399503689							
Shareholding as a % of total no. of shares (calculated as per SCRR, 1957) (VIII) As a % of (A+B+C2)	61.53							
Number of Voting	Rights held in each class of securities (IX)							
Class eg: X	399503689							
Class eg:y								
Total	399503689							
Total as a % of Total Voting rights	61.53							
No. of Shares Underlying Outstanding Warrants (Xi)								
No. Of Warrants (Xi)								
No. Of Shares Underlying Outstanding convertible securities and No. Of Warrants (Xi) (a)								
Shareholding, as a % assuming full conversion of convertible securities (as a percentage of diluted share capital) (XI)= (VII)+(X) As a % of (A+B+C2)	61.53							
Number of Locked	in shares (XII)							
No. (a)								





399503689
viding PAN
of shares
of shares) under
343248338
0
0





Any Other (specify)									
Searial No. 1 2 3 4									
Category	Trusts	LLP	HUF	Clearing Members					
Category / More than 1 percentage	Category	Category	Category	Category					
Name of the Shareholders (I)					Click here to go back				
PAN (II)					Total				
No. of the Shareholders (I)	8	114	12092	83	12297				
No. of fully paid up equity shares held (IV)	653130	222690	1363607	316792	2556219				
No. Of Partly paid- up equity shares held (V)									
No. Of shares underlying Depository Receipts (VI)									
Total nos. shares held (VII) = (IV)+ (V)+ (VI)	653130	222690	1363607	316792	2556219				
Shareholding as a % of total no. of shares (calculated as per SCRR, 1957) (VIII) As a % of (A+B+C2)	0.1	0.03	0.21	0.05	0.39				
Number of Voting	Rights held in each c	lass of securities (IX)	1						
Class eg: X	653130	222690	1363607	316792	2556219				
Class eg:y									
Total	653130	222690	1363607	316792	2556219				
Total as a % of Total Voting rights	0.1	0.03	0.21	0.05	0.39				
No. Of Shares Underlying Outstanding convertible securities (X)									
No. of Shares Underlying Outstanding Warrants (Xi)									
No. Of Shares Underlying Outstanding convertible securities and No. Of Warrants (Xi) (a)									
Shareholding , as a % assuming full conversion of convertible securities (as a	0.1	0.03	0.21	0.05	0.39				





percentage of diluted share capital) (XI)= (VII)+(X) As a % of (A+B+C2)												
Number of Locked in shares (XII)												
No. (a)	No. (a)											
As a % of total Shares held (b)												
Number of equity shares held in dematerialized form (XIV)	454780	222690	1363607	316792	2357869							
Reason for not pro	viding PAN											
Reason for not providing PAN												
Sub-categorization	Sub-categorization of shares											
Shareholding (No. of shares) under												
Sub-category (i)	0	0		0	0							
Sub-category (ii)	0	0	0	0	0							
Sub-category (iii)	0	0	0	0	0							





significant beneficial owners																
Sr. No.	Details of the SBO							Details of holding/ exercise of right of the SBO in the reporting company, whether direct or indirect*:				Date of				
					N			Passport		37 11.	Whether by virtue of:					creation / acquisition
	Name		Passport No. in case of a foreign national	Nationality	Nationality (Applicable in case of Any other is selected)	Name	PAN	No. in case of a foreign national	Nationality	Nationality (Applicable in case of Any other is selected)		Voting rights	Rights on distributable dividend or any other distribution	Exercise of control	Exercise of significant influence	of significant beneficial interest
1	Yun Ma		EC7849036	China		Antfin (Netherlands) Holding B.V.			Any other	Netherland	24.88	24.88	24.88	No	No	21-08-2020
	Total:								24.88	24.88	24.88					